# LASER PRINTER MX421DE

According to ISO 14025





Lexmark's innovative imaging solutions and technologies help customers worldwide print, secure and manage information with ease, efficiency and unmatched value. Lexmark simplifies the complex intersection of digital and printed information.

As part of the commitment to our customers, Lexmark performs Life Cycle Analysis on our products. The results of the LCA analysis continues to assist Lexmark in reducing the environmental impact of the hardware, software and services offered to our customers.

Rated print speeds of up to 42 [40] ppm, plus scan, and copy functions come together in the MX421de, powered by a 1-GHz dual-core processor, a full gigabyte of memory and two-sided automatic document feeder. There's standard USB and ethernet for easy connectivity and secure networking, plus standard Wi-Fi. Start with the 350 sheets of standard input and expand it to up to 900. You'll stop less for service thanks to long-life 60,000-page imaging units\*\*\*\* and replacement toner cartridges that print up to 6,000 pages\*\*.





Printers and multi-functional printing units

According to ISO 14025

This declaration is an environmental product declaration (EPD) in accordance with ISO 14025. EPDs rely on Life Cycle Assessment (LCA) to provide information on a number of environmental impacts of products over their life cycle. <u>Exclusions</u>: EPDs do not indicate that any environmental or social performance benchmarks are met, and there may be impacts that they do not encompass. LCAs do not typically address the site-specific environmental impacts of raw material extraction, nor are they meant to assess human



health toxicity. EPDs can complement but cannot replace tools and certifications that are designed to address these impacts and/or set performance thresholds – e.g. Type 1 certifications, health assessments and declarations, environmental impact assessments, etc. <u>Accuracy of Results</u>: EPDs regularly rely on estimations of impacts, and the level of accuracy in estimation of effect differs for any particular product line and reported impact. <u>Comparability</u>: EPDs are not comparative assertions and are either not comparable or have limited comparability when they cover different life cycle stages, are based on different product category rules or ar missing relevant environmental impacts. EPDs from different programs may not be comparable.

PROGRAM OPERATOR	UL Environment			
DECLARATION HOLDER	Lexmark International Inc.			
DECLARATION NUMBER	IÏÌÌÍ€IÍÌÈ€ÌÈ			
DECLARED PRODUCT	Šæ∎^¦ÁÚ¦ājo∿¦ÁTÝIGFå^Á			
REFERENCE PCR	ULE Product Category Rules for preparing an environmental product declaration (EPD) for printers and multi-function printing units (v2.0). UL Environment. April 23, 2018			
DATE OF ISSUE	April 1, 2019			
PERIOD OF VALIDITY	5 Years			
	Product definition			
	Information about basic material and the material's origin			
	Description of the product's manufacture			
CONTENTS OF THE	Indication of product processing			
DECLARATION	Information about the in-use conditions			
	Life cycle assessment results			
	Testing results and verifications			
The PCR review was condu	eted by:	UL Environment Review Panel		
The FCR leview was collud	cied by.	Lise Laurin (Chairperson)		
		lise@earthshift.com		
This declaration was indepe ISO 14025 by Underwriters	ndently verified in accordance with Laboratories	Grant R. Martin Grant R. Martin, UL Environment		
This life cycle assessment was independently verified in accordance with ISO 14044 and the reference PCR by:		Spronent Storie		
		Thomas P. Gloria, Industrial Ecology Consultants		



### **Product Description**

Product Type	Mono Laser Printer			
Printer Model	MX421de			
Maximum Print Speed	42 pages per minute			
Intended use	primarily office			
Range of applications	print images or text in mono onto paper or paper-like media			
Product Lifetime	5 years			
Introduction Date	4/17/2018			
Product Specifications	http://www.lexmark.com/en_US/products/series/printer-and- multifunction/finder.shtml			
Functional Unit	The functional unit has been defined as a 1,000 page simplex job in accordance with the Energy Star Typical Energy Consumption test procedure and the reference Product Category Rule (PCR).			
Scope of Validity / Applicability	The EPD is representative for the printer model MX421de sold as a stand-alone unit. This EPD and the reference PCR are applicable for printer sale and use in the North American market. Lexmark cannot guarantee that comparisons with EPDs of competitive products will be valid.			
Product Characterization	A solutions-capable, network-ready mono laser printer that features two-sided scanning, and copy functions, a multi-core processor, and 1GB of standard memory that prints up to 42 ppm mono (letter). The printer fuses to a medium (such as paper) to create hard copy images from electronic or hard copy originals. The printer product delivered to the customer consists of the printer, a power cord, printed setup instructions, a CD/DVD that includes the User Guide and Printer Drivers and an initial set of product supplies. The printer is delivered in packaging that can be recycled locally and is not needed for product operation. Product supplies include toner cartridges, imaging kits and the fusing mechanism. The power supply is internal to the product and the imaging kit and fusing mechanism are installed at the factory. Only the toner cartridges must be installed by the customer. The printer can be setup by the customer without			



Laser Printer MX421de Printers and multi-functional printing units

According to ISO 14025

outside assistance.



Laser Printer MX421de Printers and multi-functional printing units

According to ISO 14025

### **Technical Data**

Product specifications	Lexmark MX421ade
Print	
Display	Lexmark e-Task 4.3-inch (10.9 cm) colour touch screen
Print Speed: Up to*	Black: 40 ppm
Time to First Page: As fast as	Black: 6.25 seconds
Print Resolution	Black: 1200 Image Quality, 1200 x 1200 dpi, 2400 Image Quality, 600 x 600 dpi
Memory / Processor	Standard: 1024 MB / Maximum: 1024 MB / Dual Core, 1000 MHz
Hard Disk	Not Available
Recommended Monthly Page Volume <sup>a</sup>	1000 - 10000 pages
Maximum Monthly Duty Cycle: Up to <sup>3</sup>	100000 pages per month
Сору	
Copy Speed: Up to <sup>a</sup>	Black: 40 cpm
Time to First Copy: as fast as	Black: 6.25 seconds
Scan	
Scanner Type / ADF Scan	Flatbed scanner with ADF / RADF (reversing Duplex)
A4/Ltr Duplex Scan Speed: Up to / Duplex Scan Speed: Up to	Black: 20 / 20 sides per minute / Colour: 10.5 / 10.5 sides per minute
A4/Ltr Simplex Scan Speed: Up to / Scan Speed: Up to	Black: 42 / 45 sides per minute / Colour: 20 / 22 sides per minute
ADF Paper Input Capacity: Up to	50 pages 75 gsm bond
Fax	
Modem Speed	ITU T.30, V.34 Half-Duplex, 33.6 Kbps
Supplies <sup>7</sup>	
Laser Cartridge Yields (up to)	6,000-page Cartridge, 15,000-page High Yield Cartridge, 20,000-page Extra High Yield Cartridge
Imaging Unit Estimated Yield. Up to 60000 pages, based on 3 average letter/A4-size pages per print job and ~ 5% cov	
Cartridge(s) Shipping with Product	3,000-page Starter Return Program Toner Cartridge
Paper Handling	
Included Paper Handling	250-Sheet Input, 100-Sheet Multipurpose Feeder, 150-Sheet Output Bin, Integrated Duplex
Optional Paper Handling	250-Sheet Tray, 550-Sheet Tray, 550-Sheet Lockable Tray
Paper Input Capacity: Up to	Standard: 350 pages 75 gsm bond / Maximum: 900 pages 75 gsm bond
Paper Output Capacity: Up to	Standard: 150 pages 75 gsm bond / Maximum: 150 pages 75 gsm bond
Media Types Supported	Card Stock, Envelopes, Paper Labels, Plain Paper, Transparencies, Refer to the Paper & Specialty Media Guide
Media Sizes Supported	10 Envelope, 7 3/4 Envelope, 9 Envelope, A4, A5, DL Envelope, Executive, Folio, JIS-B5, Legal, Letter, Statement, Universal, Oficia A6
General Information <sup>4</sup>	
Standard Ports	USB 2.0 Specification Hi-Speed Certified (Type B), Gigabit Ethernet (10/100/1000), Front USB 2.0 Specification Hi-Speed Certified port (Type A)
Optional Network Ports	Marknet N8372 WiFi Option
Noise Level: Operating	Print: 55 dBA / Copy: 55 dBA / Scan: 55 dBA
Specified Operating Environment	Humidity: 8 to 80% Relative Humidity, Temperature: 10 to 32°C (50 to 90°F), Altitude: 0 - 5000 meters
Product Warranty	1-Year Exchange, Onsite Service, Next Business Day
Size (mm - H x W x D) / Weight	467 x 399 x 429.5 mm / 19.4 kg

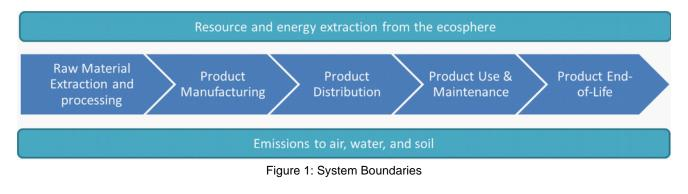
All information in this brochure is subject to change without notice. Lexmark is not liable for any errors or omissions.

<sup>1</sup>Average standard page yield value declared in accordance with ISO/IEC 19752. <sup>2\*</sup>Recommended Monthly Page Volume" is a range of pages that helps customers evaluate Lexmark's product offerings based on the average number of pages customers plan to print on the device each month. Lexmark recommends that the number of pages per month be within the stated range for optimum device performance, based on factors including, supplies replacement intervals, paget loading intervals, speet, and typical customer usage. <sup>3\*</sup>Maximum Monthly Duty Cycle<sup>\*</sup> is defined as the maximum number of pages a device could deliver in a month using a multishift operation. This metric provides a comparison of robustness in relation to other Lexmark printers and MFPs. <sup>4</sup>Printers are sold subject to certain license/agreement conditions. See www.lexmark. com/printerlicense for details. <sup>3</sup>Actual Yield may vary based on other factors such as device speed, paper size and feed orientation, toner coverage, tray source, percentage of black-only printing and average print job complexity. <sup>9</sup>Print and copy speeds measured in accordance with ISO/IEC 24734 and ISO/IEC 24735 respectively (ESAT). For more information see: www.lexmark.com/ISOspeeds. <sup>9</sup>Product functions only with replacement cartridges designed for use in a specific geographical region. See www.lexmark. com/regions for more details.



#### **System Boundary**

The study considers all phases of the life cycle, as shown below.



#### **Declaration of Basic Materials**

The printer consist of mechanical, electromechanical, and electronic components. Its material composition can be described using the basic material fractions given below. Please note that the category 'Electronics' also includes all wiring.

Material	Mass (kg)
Plastics (recyclable)	7.97
Plastics (non-recyclable)	1.56
Ferrous Metals	7.49
Aluminum	0
Copper	0.00882
Glass	0.665
Electronics	1.27
Other Materials	0.15

Table 1: Basic Material Declaration

#### **Product Supply Chain**

The printer is manufactured and assembled in Southeast China. The cartridges for the North American market are manufactured and assembled in Juarez, Mexico.



According to ISO 14025

#### Life Cycle Assessment Results

The following sections describe the printer's potential environmental impacts over the full printer life cycle. These represent the typical impacts for an average system sold in the North American market. All impacts are presented per functional unit of printing 1,000 images of the reference standard.

#### **Manufacturing Material and Resources Inventory**

Table 2 displays the use of material resources (kg) and of non-renewable as well as renewable primary energy demand necessary for printer manufacturing, but excludes other life cycle stages of the printer (cradle-to-gate). Likewise, material and energy consumption associated with printer packaging, cartridges, and paper is excluded here.

Use of Material Resources [kg]			
Non-Renewable	986		
Renewable (excl. water)	1.08E003		
Water	9.69E004		
Use of Non-Renewable Pr	imary Energy [MJ]		
Crude Oil	342		
Hard Coal	837		
Lignite	28.9		
Natural Gas	667		
Uranium	73.7		
Use of Renewable Primary	y Energy [MJ]		
Biomass	0.0841		
Geothermal	1.11		
Solar	50.5		
Wind	25.2		
Hydropower	70.9		

Table 2: Use of Material and Energy Resources for Printer Manufacturing (Cradle-to-Gate)

#### **Energy Consumption During Utilization**

Based on the EnergyStar Typical Energy Consumption (TEC) test methodology, the printer is expected to have the following power consumption for an assumed average job load.

	Per 1,000 page	Per product lifetime
Energy Consumption During Utilization [kWh]	0.37	416

Table 3: At-wall power consumption during utilization



#### Life Cycle Impact Assessment

The following provides an overview of the potential printer life cycle impacts with emissions classified and characterized to standard environmental impact metrics using the ReCiPe 2016 Hierarchist (H) midpoint characterization factors (v1.1).

Note that the mineral resource depletion results do not include any contributions from the paper life cycle as the AF&PA report does not allow for the conversion to ReCiPe 2016.

Ecotoxicity and human health are not included in this study, as per the PCR, due to their respective uncertainties.

LCIA results are relative expressions and do not predict impacts on category endpoints, the exceeding of thresholds, safety margins or risks.

ReCiPe2016, version 1.1	per 1000 pages including paper	excluding paper	lifetime	per printer lifetime excluding paper
Global Warming Potential [kg CO2 eq.]	8.13E00	1.75E00	9.13E03	1.97E03
Ozone Depletion Potential [kg CFC-11 eq.]	6.51E-07	6.51E-07	7.31E-04	7.31E-04
Acidification Potential [kg SO2 eq.]	9.09E-03	9.09E-03	1.02E01	1.02E01
Eutrophication Potential [kg P eq.]	1.20E-05	1.20E-05	1.34E-02	1.34E-02
Fossil Fuel Depletion Potential [kg oil eq.]	5.96E-01	5.96E-01	6.70E02	6.70E02
Mineral Resource Depletion Potential [kg Cu eq.]	2.93E-02	2.93E-02	3.29E01	3.29E01

Table 3: Summary of Life Cycle Impact Assessment Results



According to ISO 14025

### \_\_\_\_\_

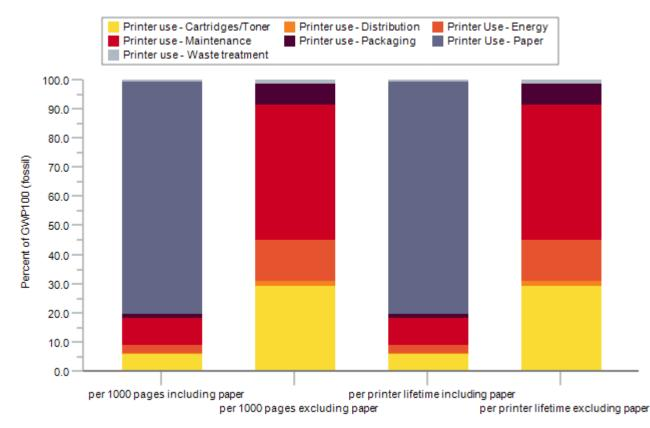
#### Interpretation of Results

#### **Dominance Analysis**

Due to the 5 year lifetime and the number of pages printed per day as established by the Energy Star Typical Energy Consumption test procedure, the use phase heavily dominates the life cycle impacts. The below tables and charts display the results of the dominance analysis for each impact category addressed in Table 3.

#### **Global Warming Potential**

ReCiPe2016, version 1.1	per 1000 pages including paper			per printer lifetime excluding paper
Printer	1.21E-01	1.21E-01	1.36E02	1.36E02
Lexmark use phase <lc></lc>	8.01E00	1.63E00	8.99E03	1.83E03
Lexmark EoL phase <lc></lc>	1.42E-03	1.42E-03	1.60E00	1.60E00



#### Table 4: Fossil GWP100 dominance analysis [kg CO2 equiv]

Figure 1: Fossil GWP100 dominance analysis of the use phase



Laser Printer MX421de Printers and multi-functional printing units

#### **Ozone Depletion Potential**

ReCiPe2016, version 1.1	per 1000 pages including paper			per printer lifetime excluding paper
Printer	4.18E-08	4.18E-08	4.70E-05	4.70E-05
Lexmark use phase <lc></lc>	6.09E-07	6.09E-07	6.84E-04	6.84E-04
Lexmark EoL phase <lc></lc>	1.59E-10	1.59E-10	1.79E-07	1.79E-07

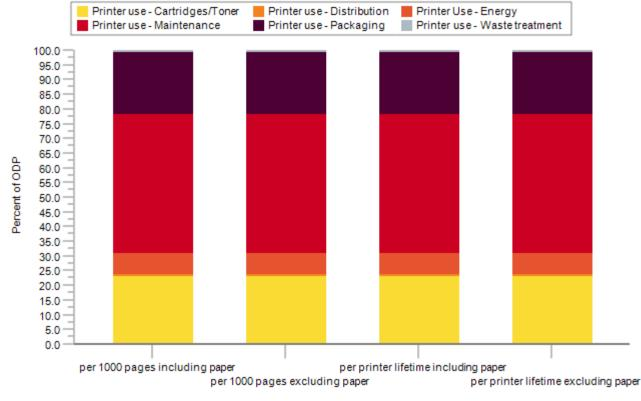


Table 5: ODP dominance analysis [kg CFC-11 equiv]

Figure 2: ODP dominance analysis of the use phase



Laser Printer MX421de Printers and multi-functional printing units

#### Acidification Potential

ReCiPe2016, version 1.1	per 1000 pages including paper			per printer lifetime excluding paper
Printer	7.87E-04	7.87E-04	8.84E-01	8.84E-01
Lexmark use phase <lc></lc>	8.30E-03	8.30E-03	9.32E00	9.32E00
Lexmark EoL phase <lc></lc>	3.71E-06	3.71E-06	4.17E-03	4.17E-03

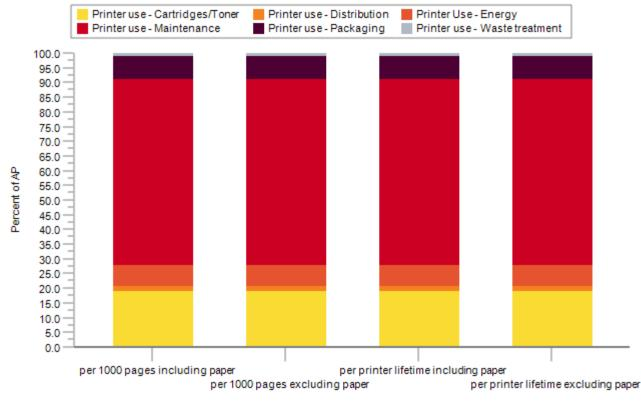



Table 6: AP dominance analysis [kg SO<sub>2</sub> equiv]

Figure 3: AP dominance analysis of the use phase



Laser Printer MX421de Printers and multi-functional printing units

#### Eutrophication Potential

ReCiPe2016, version 1.1	per 1000 pages including paper			per printer lifetime excluding paper
Printer	7.91E-07	7.91E-07	8.89E-04	8.89E-04
Lexmark use phase <lc></lc>	1.12E-05	1.12E-05	1.25E-02	1.25E-02
Lexmark EoL phase <lc></lc>	4.70E-09	4.70E-09	5.28E-06	5.28E-06

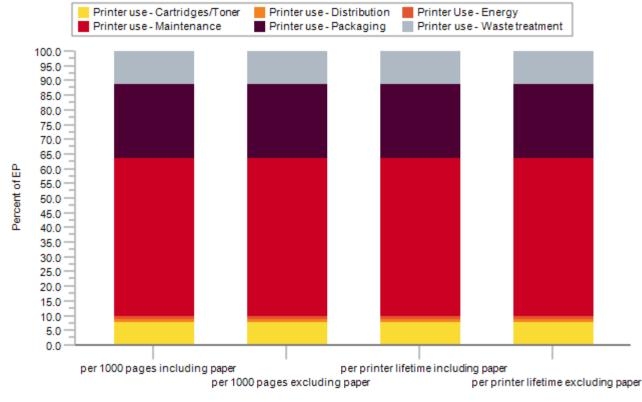


Table 8: EP dominance analysis [kg P equiv]

Figure 4: EP dominance analysis of the use phase



Laser Printer MX421de Printers and multi-functional printing units

#### Fossil Fuel Depletion Potential

ReCiPe2016, version 1.1	per 1000 pages including paper			per printer lifetime excluding paper
Printer	4.05E-02	4.05E-02	4.55E01	4.55E01
Lexmark use phase <lc></lc>	5.55E-01	5.55E-01	6.24E02	6.24E02
Lexmark EoL phase <lc></lc>	4.82E-04	4.82E-04	5.41E-01	5.41E-01

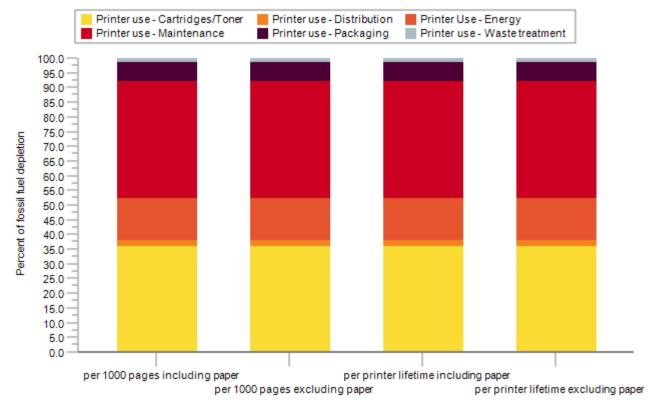


Table 9: Fossil fuel depletion dominance analysis [kg oil equiv]

Figure 5: Fossil resource depletion dominance analysis of the use phase



Laser Printer MX421de Printers and multi-functional printing units

#### Mineral Resource Depletion Potential

ReciPezulo, version 1.1	per 1000 pages including paper			per printer lifetime excluding paper
Printer	4.77E-03	4.77E-03	5.36E00	5.36E00
Lexmark use phase <lc></lc>	2.45E-02	2.45E-02	2.75E01	2.75E01
Lexmark EoL phase <lc></lc>	8.16E-06	8.16E-06	9.16E-03	9.16E-03

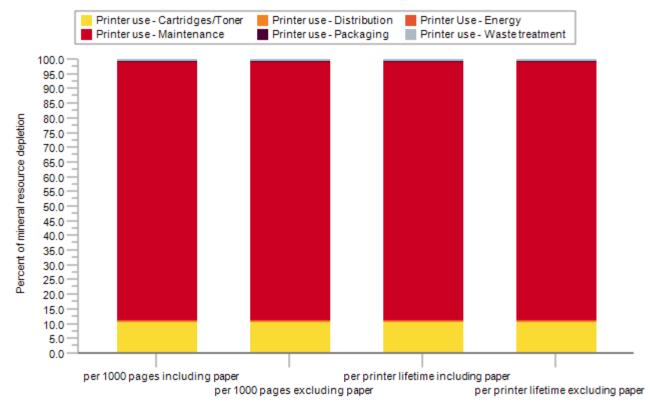


Table 10: Mineral resource depletion dominance analysis [MJ surplus]

Figure 6: Mineral resource depletion dominance analysis of the use phase



Laser Printer MX421de Printers and multi-functional printing units

According to ISO 14025

#### Primary Energy Demand from Renewable and Non-renewable Resources

ReCiPe2016, version 1.1	per 1000 pages including paper			per printer lifetime excluding paper
Printer	1.87E00	1.87E00	2.10E03	2.10E03
Lexmark use phase <lc></lc>	7.19E01	2.56E01	8.08E04	2.87E04
Lexmark EoL phase <lc></lc>	2.15E-02	2.15E-02	2.41E01	2.41E01

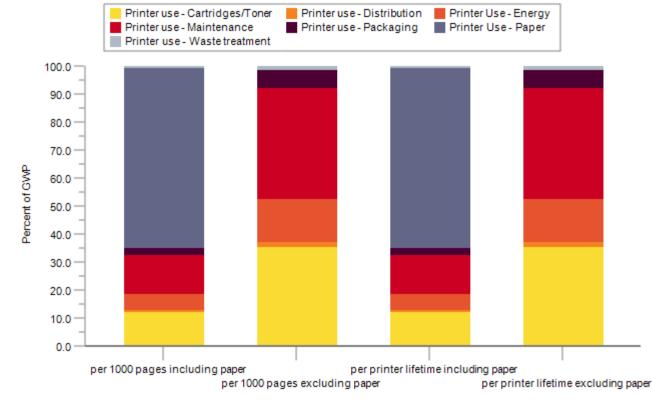


Table 11: PED dominance analysis [MJ]

Figure 7: PED dominance analysis of the use phase



According to ISO 14025

#### **Assumptions and Estimations**

Assumptions and estimations follow the governing PCR on printing equipment. Full details are documented in the EPD's background report, which was provided for verification purposes alongside the EPD. The LCA results represent the specific printer model as sold in the North American market.

In line with the PCR, the model assumes a printer lifetime of five (5) years. The printer is modeled to print an average of 864 pages per day based on a maximum print speed of 42 images per minute. The printer further possesses an automatic mechanic duplexing feature.

Power consumption figures are based on Energy Star testing of the printer using the average job load described above. Consumables consumption is based on the market-average yield across all available cartridge capacities. In addition, market-average use of remanufactured cartridges is taken into account, as applicable.

Transportation distances to the end consumer are based on their points of origin and the population-weighted average distance to the 100 most populous cities in the continental US based on 2010 census data. The printer as well as replacement fuser kits and waste toner bottles are manufactured in China and shipped to the point of use from the distribution center near Nashville, TN, while the cartridges and the imaging unit are shipped from Ciudad Juarez, MX.

The LCI data for office paper is adopted from the uncoated, free sheet paper inventory developed by the American Forest & Paper Association (AF&PA). This paper dataset assumes that average office paper contains 4% recycled content. The mass of consumed paper is based on the US letter format and a surface weight of 75 g/m<sup>2</sup>. The AF&PA data includes paper production, transportation, and End-of-Life treatment (72% recycling, 23% landfill, 5% incineration).

The End-of-Life treatment for the printer is based on the assumption that 66.7 % of the printers are returned to Lexmark for recycling, while the remainder is disposed of through local waste streams, where the metal fractions are assumed to be recycled and the remainder landfilled. The EoL cartridges are assumed to go to remanufacturing, recycling, and landfill in equal shares.

In accordance with the cut-off methodology prescribed by the governing PCR, materials sent to End-of-Life recycling are considered to cross the system boundary without any further transformation. Only the impacts associated with waste transportation and disposal are included in the results.

#### **Description of Data and Period Under Consideration**

All primary data is based on technical documentation and sales data accessed in 2018. All background data is taken from the GaBi 2018-8.6.20 Databases. No primary data is collected from the Original Equipment Manufacturer's manufacturing plant.



According to ISO 14025

#### **Data Quality**

Manufacturing data of printers and consumables is based on a combination of Bills of Material and teardown analyses and is considered to be of overall high quality with low uncertainty. Distribution from printer manufacturing to the end consumer is representative of logistical data from Lexmark and best estimates of US average shipping distances, and is of moderate quality and high uncertainty.

Printer power consumption represents measured power consumed during printer operation in accordance with the use scenario outlined in the reference PCR and is of high quality and moderate uncertainty; actual print loads may differ. Toner cartridge use is based on expected yields based on the ISO test standards for cartridge use, and is of high quality and low uncertainty. Replacement rate for consumable parts is based on part design specifications, and is of high quality and moderate uncertainty.

The disposition of the printer and consumables at End-of-Life is based on best-available information by the respective experts at Lexmark. This data is of average quality and moderate uncertainty.

#### Background Data

All background datasets relevant to production, power generation, transportation, and material disposal were taken from the GaBi 2018-8.6.20 Databases.

The data used for office paper is based on the data developed for the American Forest & Paper Association (AF&PA) and is representative for average North American office paper production in 2010.

The additional use of third-party background data from industry associations (e.g., worldsteel) is documented in the background report. They represent the latest LCI data as available in the GaBi 2018-8.6.20 Databases.

#### **Allocation and Methodological Principles**

No significant allocations have been considered for the production of the printer. Allocation of production or use impacts across the various functions of a multi-function system is not included (i.e., allocation of production impacts to the provision of scanning services) and the impacts from all life cycle stages are considered within the system boundaries for the printing system.

Treatment of recycled or resold material is not considered in the body of the EPD, in accordance with the cut-off methodology required by the governing PCR.

A description of all of the methodological decisions made in modeling the life cycle impacts of office paper, including descriptions of the approach to modeling carbon sequestration and paper recycling, are described in the American Forestry & Paper Association's LCA report on printing and writing papers.



Printers and multi-functional printing units

#### Additional Environmental Information

As required by the governing PCR, the assessment of human toxicity and ecotoxicity shall be included in this additional information section. The following metrics, which are based on the scenario 'per printer lifetime including paper' can help identify toxicity hot spots, but decision-making should also consider an exposure assessment.

	USEtox - E cotoxicity [CTUe]	USEtox - Human toxicity (cancer) [CTUh]	USEtox - Human toxicity (non- cancer) [CTUh]
Printer use - Cartridges/Toner	5.94E00	6.69E -08	2.31E -09
Printer use - Distribution	1.86E -01	2.05E -10	5.23E -11
Printer Use - Energy	3.60E -01	8.46E -09	5.84E -10
Printer use - Maintenance	3.43E00	2.79E -08	2.58E -09
Printer use - Packaging	2.69E -01	1.99E -08	1.63E -07
Printer use - Waste treatment	9.94E -02	1.29E -09	1.30E -09



Laser Printer MX421de Printers and multi-functional printing units

According to ISO 14025

#### **References and Standards**

EPA (2013) ENERGY STAR Program Requirements for Imaging Equipment – Test Method (Rev. Jun-2013) https://www.energystar.gov/sites/default/files/FINAL%20Version%202.0%20Imaging%20Equipment%20Program%2 0Requirements%20%28Rev%20Oct-2014%29\_0.pdf

ISO (2006a) ISO 14025: Environmental labels and declarations – Type III environmental declarations – Principles and procedures. International Organization for Standardization. Geneva.

ISO (2006b) ISO 14040: Environmental management - Life cycle assessment - Principles and framework. International Organization for Standardization. Geneva.

ISO (2006c) ISO 14044: Environmental management - Life cycle assessment - Requirements and guidelines. International Organization for Standardization. Geneva.

NCASI (2010) Life Cycle Assessment of North American Printing and Writing Paper Products – Final Report. Prepared for the American Forest and Paper Association (AF&PA) and the Forest Products Association of Canada (FPAC) by the National Council for Air and Stream Improvement, Inc. Research Triangle Park, NC

thinkstep (2018) GaBi ts Product Sustainability Software. thinkstep AG, Leinfelden-Echterdingen. http://www.gabi-software.com

ReCiPe (2016) *ReCiPe* methodology for Life Cycle Impact Assessment, version 1.1. Available at <u>www.lcia-recipe.net</u>

ULE (2018) Product Category Rules for preparing an environmental product declaration (EPD) for printers and multi-function printing units (v2.0). UL Environment. Washington, DC.



According to ISO 14025

### **Contact Information**



Lexmark International, Inc. 740 W. New Circle Road Lexington, KY 40550 Tel: +1-859-232-2000